

Noise Abatement Subcommittee

October 24, 2018

It's all about the journey.

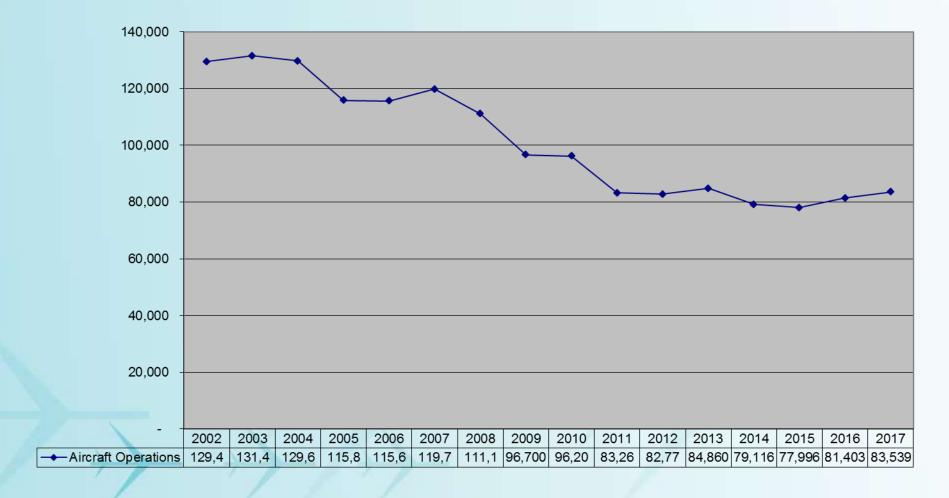
AIRCRAFT MOVEMENTS

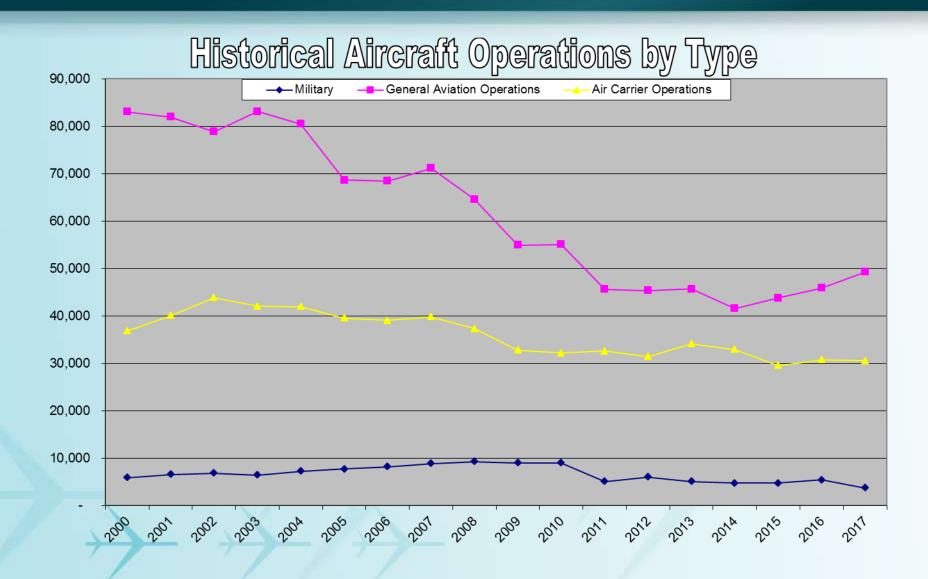
Aircraft Movements	APR 18 – SEP 18	APR 17 – SEP 17	% Change
Air Carrier	17,783	15,540	14%
Military	2,928	1,979	47%
General Aviation	26,345	28,584	-8%
Total Movements	47,056	46,103	2.0%

ANNUAL AIRCRAFT OPERATIONS

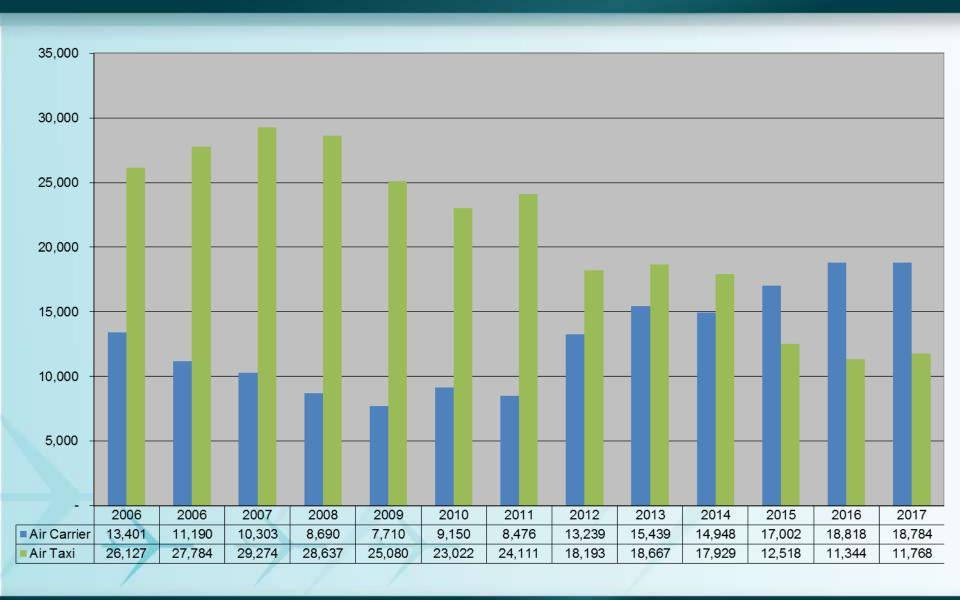


Annual Aircraft Operations

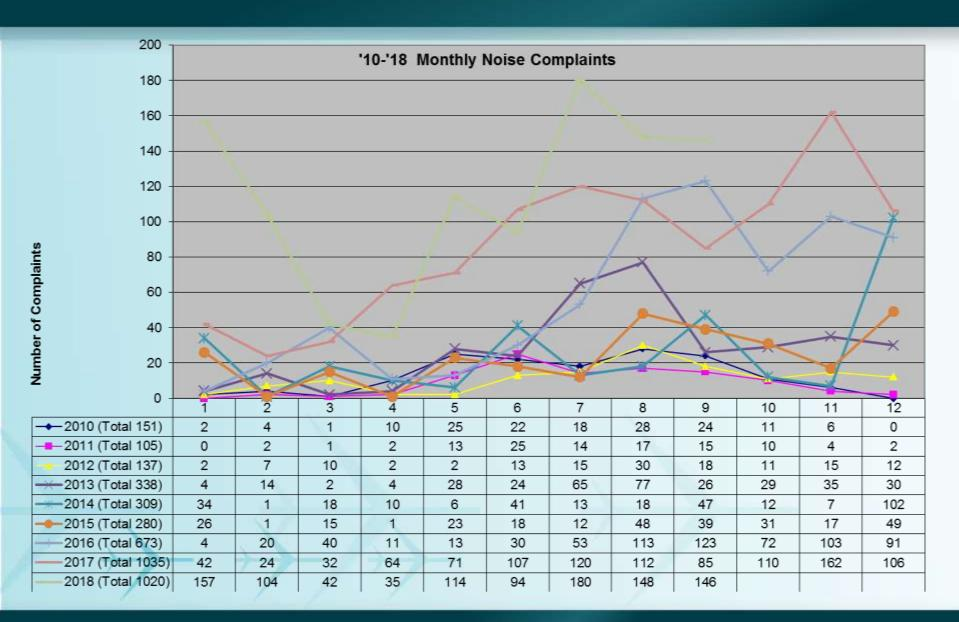


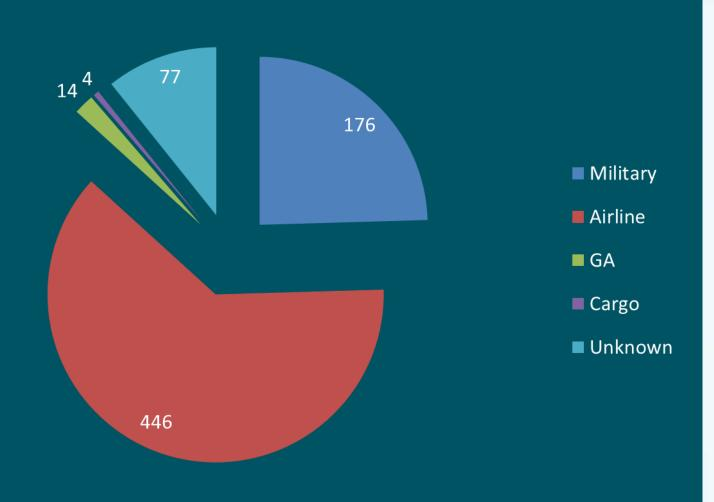


Air Carrier (A-320, B717) vs Air Taxi (CRJ, ERJ)



COMPLAINTS MONTHLY HISTORY

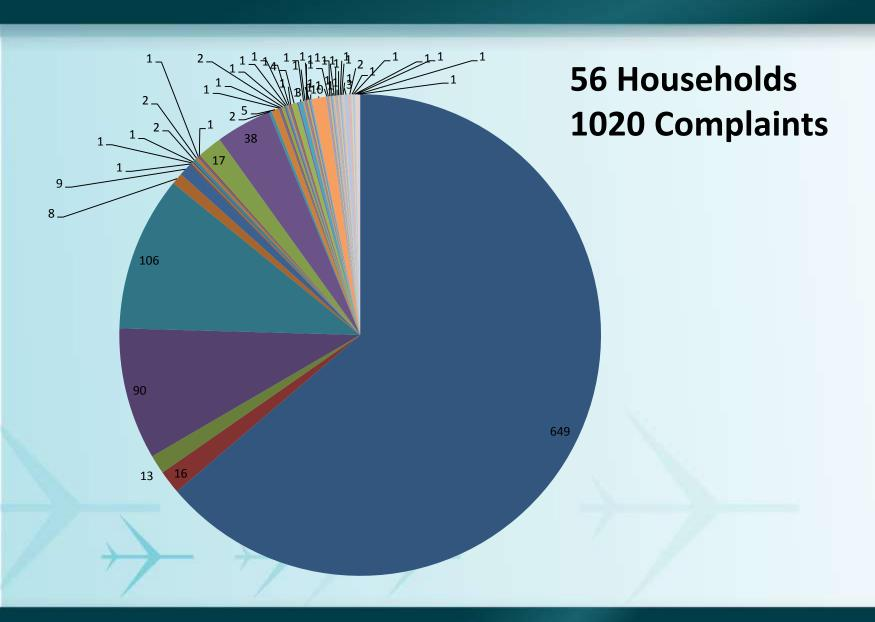




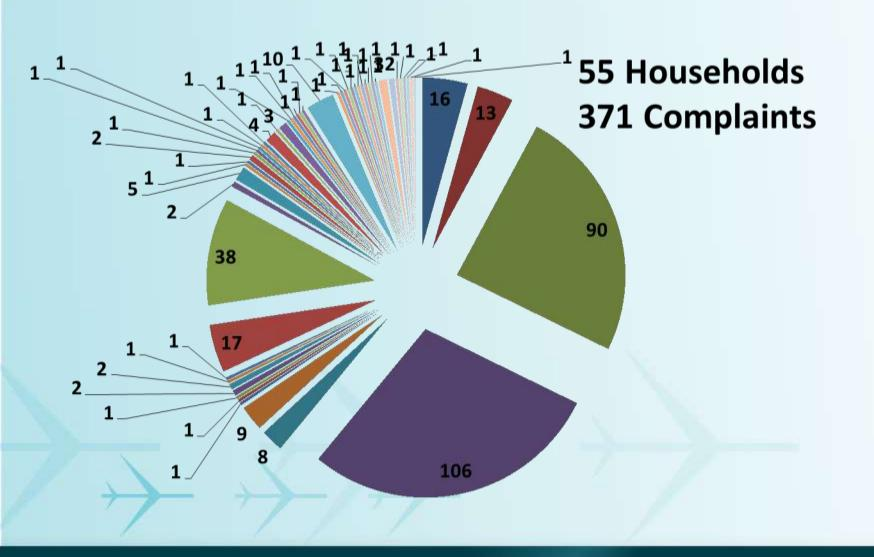
COMPLAINTS BY AREA

	APR 17	- SEP 17	APR 18	- SEP 18
Area	Complaints	Households	Complaints	Households
Blooming Grove	0	0	0	0
Burke	0	0	0	0
Deerfield	0	0	0	0
DeForest	268	1	406	1
Fitchburg	0	0	0	0
Madison	253	42	299	52
Marshall	37	1	0	0
Middleton	0	0	0	0
Monona	0	0	0	0
Sun Prairie	0	0	12	1
Windsor	0	0	0	0
Verona	0	0	0	0
Waunakee	2	1	0	0
Total	560	45	717	54

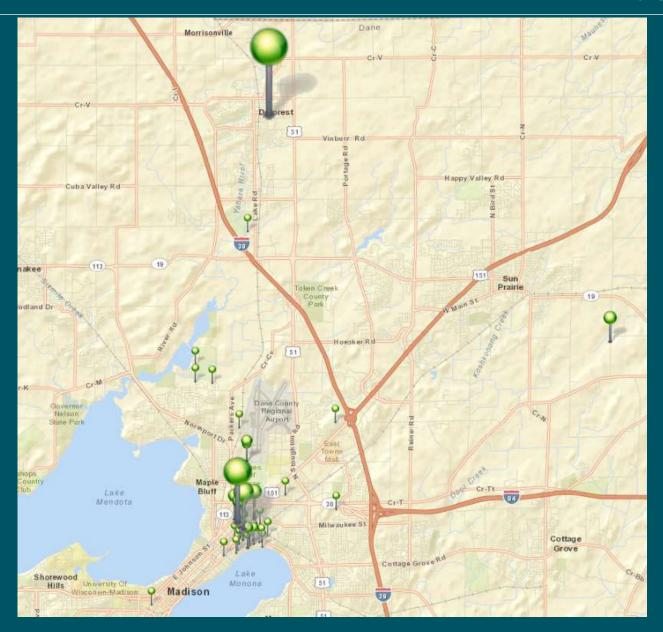
COMPLAINTS PER HOUSEHOLD, 2018



NOISE COMPLAINTS W/O SINGLE PERSON, 2018



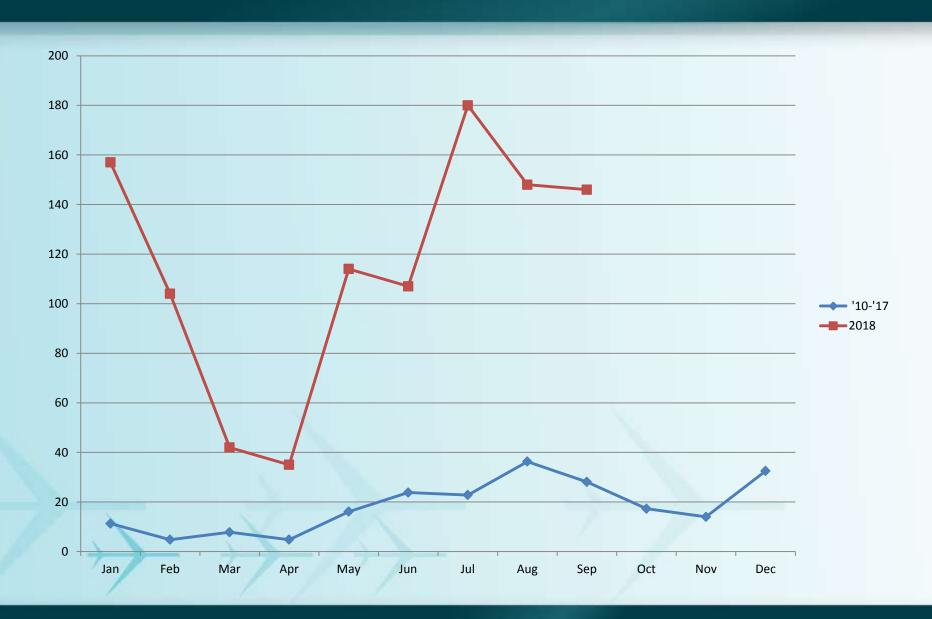
COMPLAINT LOCATIONS

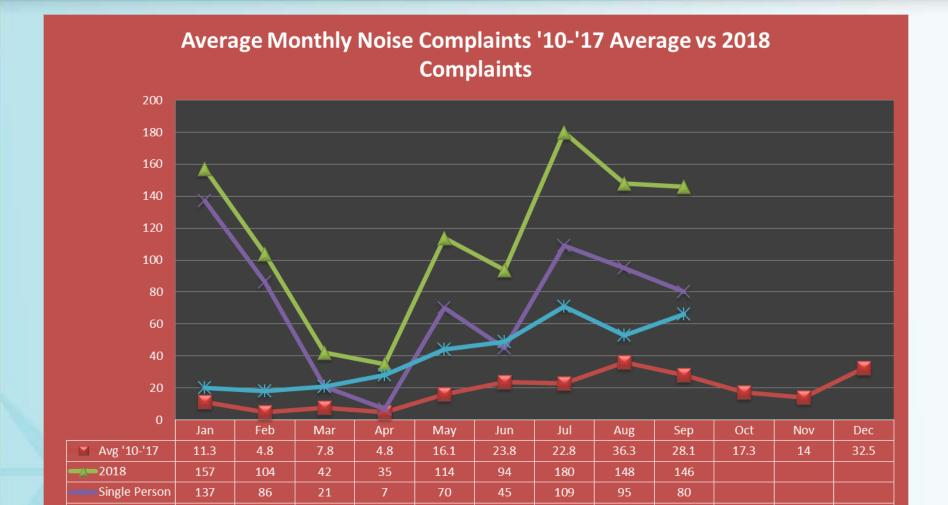


NOISE COMPLAINT CALLS

	APR	MAY	JUN	JUL	AUG	SEP	TOTAL
DAY	24	39	42	116	71	67	359
NIGHT	11	75	52	64	77	79	358
TOTAL	35	114	94	180	148	146	717

Noise Complaint History





-Rest

COMPLAINT HISTORY

	~	7	3	4	2	9		8	6	10	11	12	13	14	15	16	17	18	19	20	21	22	23	24	25	26	27	28	29	30	۶
A P R				M	MM M	MM M	MM MM M			M		M					M		MM				MM	M M M	M	M	A				
M A Y	U	CUUU	U	U M M M	MM MM MM MM			M M C	M M M M	M							M M M U					M M M		M A						U	N
N N		M M U U	G		AU MM							G M U U	M M U U	A A A				U	MM M	U U G G	M U U	M U					M	U	U		
JUL			U U M M		ММ	M	U		U	M	M	U			M	M M M U	C U M M M M	M M M U	MM MU UU		U	M M U U H	MM MM MM MM UU U	M	M M M U U		U			M M M	
A U G	M U			M	M	Α	UM		M	M			A U	M M M M	A M M U U	M M U	M M U	M		M	M U A	U U M A	AU UU U	M		M			A M U	A U U	U
SEP					= Gene		MM MM UU UU UU				Α	U				M M UU AA AA			MM UU AA G	M M M A		A A G G	AA AA G	M M A A U	M A A	C U A A G G G	U M	A G		A	

WIND CONDITIONS SUMMARY



- · WWIND SIFROM
 TH科州臣 KSYOUTH
- •VISIBILITY
 GREATER THAN 3
 MILES
- •RUNWAY
 CONDITION IS DRY
- •PILOT COMPLIES WITH VOLUNTARY CONTRA FLOW OPERATION

Month	Prevailing Wind	Greater than 5 kts
Jan	WNW – 11.5	94.0%
Feb	WNW – 12	93.4%
Mar	NW – 13	93.9%
Apr	S - 11.4	93.6%
May	S - 10.4	93.0%
Jun	S – 9.7	91.6%
Jul	S – 9.2	90.1%
Aug	S - 9.1	88.9%
Sep	S – 9.8	90.1%
Oct	S – 10.4	92.2%
Nov	S – 10.7	94.3%
Dec	WNW – 12.4	94.0%
Annual	S – 12.4	92.4%

NOISE ABATEMENT COMPLIANCE AUDIT

WEATHER / RUNWAY DATA	
WINDS AT 5 KNOTS OR HIGHER ¹	79.88%
VISIBILITY AT 5 STATUTE MILES OR LESS	3.21%
RUNWAYS CLOSED ²	18/36 = 255 3/21 = 688 14/32 = 1080

^{1 –} Based on METAR weather observations at the time of recorded aircraft operations.

² – Runway closures primarily due to runway maintenance

NOISE ABATEMENT COMPLIANCE AUDIT

RUNWAY USE	
Aircraft observed departing to the North	45.96%
Aircraft observed arriving from the North	62.34%
Aircraft observed departing to the South	66.88%
Aircraft observed arriving from the South	44.27%

PASSUR FLIGHT TRACKING

2,256 operations recorded by Passur flight monitoring system

257 Passur observations of departures to the north and arrivals from the north when conditions allow for implementation of Noise Abatement Procedures

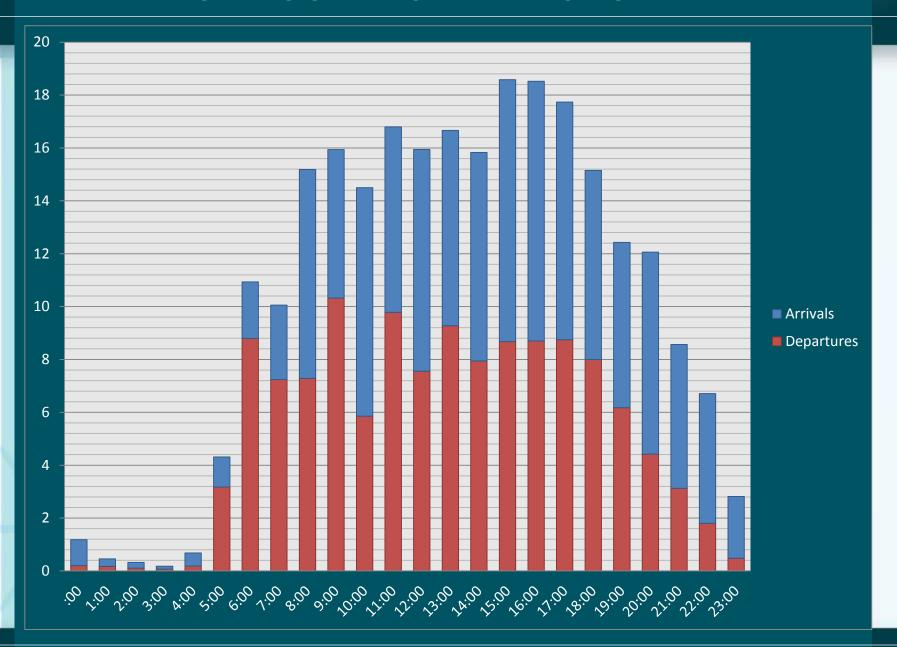
NOISE ABATEMENT COMPLIANCE AUDIT

* * With 100% compliance of Noise Abatement Procedures, there are times aircraft are required depart to the south and arrive from the south. * *

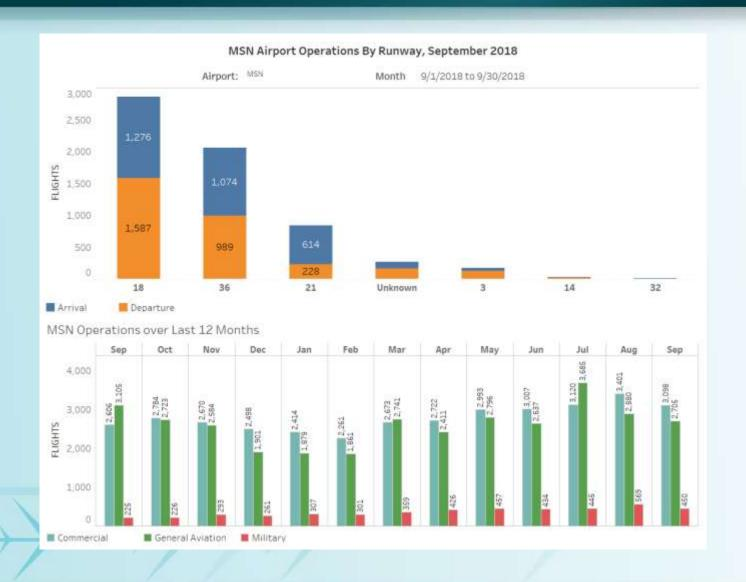
RUNWAY USE FACTORS										
	Wind	Visibility	Ceiling							
South Departure	66.94%	5.20%	0.05%							
South Arrival	68.37%	4.11%	12.58%							

* * Safety, traffic, airline requirements, and weather are all components which are factored into a pilot's decision when landing and taking off. * *

AVERAGE HOURLY OPERATIONS



MSN ATCT TRAFFIC INFORMATION



NOISE ABATEMENT SUBCOMMITTEE

Recent Initiatives


- New "Arrival/Departure" dropdown on the Airport's Noise Report Form
- Communicate with ANG, Army Guard and FAA to reduce and prevent transient military flight training operations
- Provide a proactive forum (front page of the Airport's website) to report airfield construction which may result in a temporary shift of flight paths for aircraft arrivals and departures

CONTACT INFORMATION

24 Hour Aircraft Noise Line: 246-5841

Online Form: http://www.msnairport.com/community/noise.aspx

Madison Automated Weather: 249-0615



Questions?

It's all about the journey.